

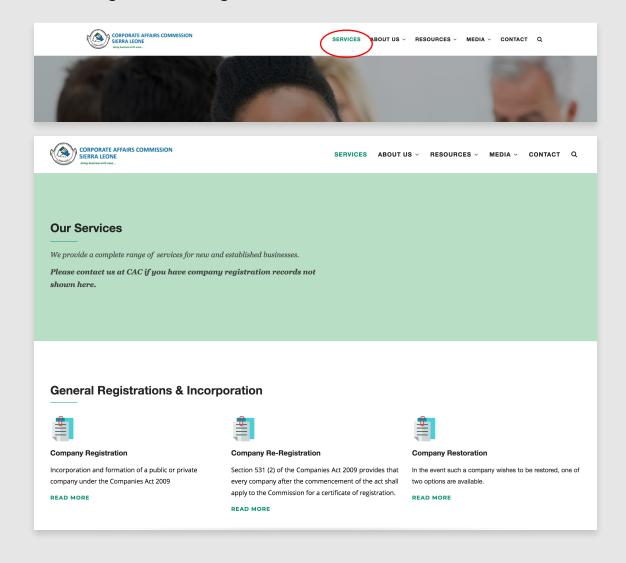
USER MANUAL NO. 4
CORPORATE AFFAIRS COMMISSION WEBSITE

HOW TO MAKE ONLINE SUBMISSIONS



Online Form Submissions

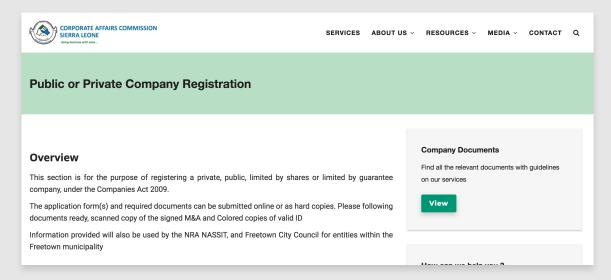
Accessing Services Page







Applying for a Service Online



Ensure to read through the service overview and understand the objective of the service. Afterwhich ensure to carefully read through the required documents before proceeding.

Complete Form & Pay Online

Instructions

- Conduct a Name Search to ensure that the name is not already taken.
- Complete the online form and attach required documents
- Submit your application/form and pay the service fee
- You can pay using either of the following: i) Airtel Money ii) Africell Money iii) Credit/Debit Card

Materials you need before starting the process

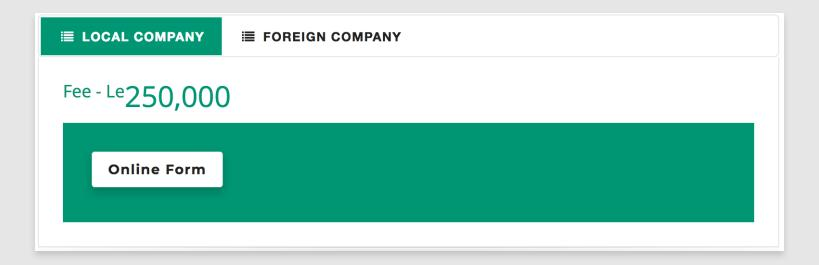
· Memorandum and Articles of Association for Company either Limited by Guarantee or Limited by Shares





Choosing the Correct Variation

Ensure to pick the right variation for your company when opening the form.

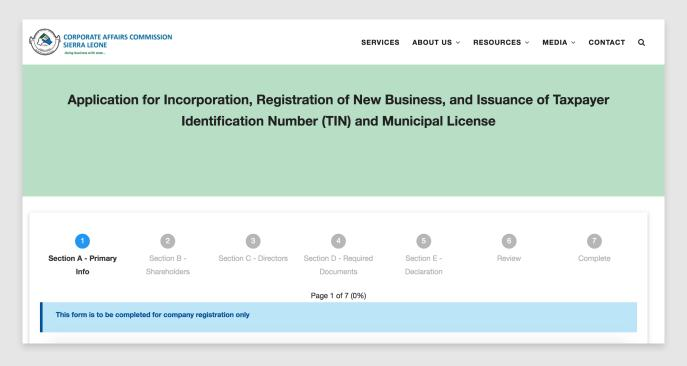


Under each webform, you'll find further instructions which will govern the data you enter into each field. Ensure to read carefully through the instructions and fill up each required field on the form.

NB: The form will only allow you to proceed to the next page on correctly completing the required fields







**You can save the form filling process to resume later by clicking on SAVE AS DRAFT.

